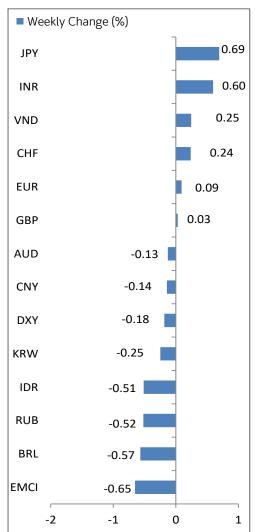
2025.03.31



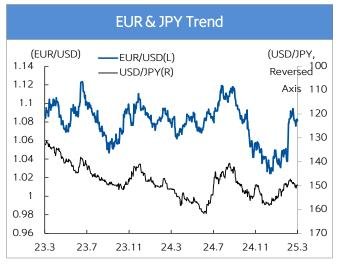
Solution & Trading Center, Lee Young Hwa 02-2151-2617, younglee@shinhan.com Translation. Jae Yeon Hyun



- Last week: Strong USD(-0.18%), Strong EUR(+0.09%), Strong JPY(+0.69%)
- DXY weakened as Trump announced 25% tariffs on all automobile imports and trade war intensified triggering concerns over inflation.
- EUR weakened despite improved soft data such as German manufacturing PMI, French service PMI, and German IFO business climate
 index due to dovish comments from ECB officials and Trump's tariff threats.
- JPY weakened early in the week as Trump's mention of flexible tariffs triggered risk preferring sentiment. While BOJ heightened the
 need to end negative interest rates, JPY strengthened after Trump announced tariffs and imported automobiles and risk taking
 sentiment faded.
- EM currencies weakened despite Trump's mention of tariff adjustments.
- CNY(-0.14%) continued weakening stance but rebounded late in the week as PBOC set fixing rate upward and Trump mentioned
 easing tariffs on China
- INR(+0.60%) and VND(+0.25%) strengthened while IDR(-0.51%) weakened.







Source: Bloomberg, SHB Solution & Trading Center





2025.03.31

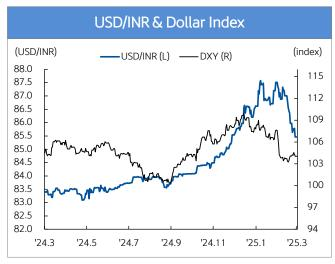


Solution & Trading Center, Lee Young Hwa 02-2151-2617, younglee@shinhan.com Translation. Jae Yeon Hyun

USD/INR	85.46			
52wk high	87.96			
52wk low	82.95			
Sensex	77,415			
52wk high	85,978			
52wk low	70,234			
Government Bond (10yr,%)	6.58			
52wk high	7.25			
52wk low	6.58			
Major Indices Snap shot				

- USD/INR moved around 85.46~85.79, strengthened compared to last week (+0.60%)
- Despite fiscal year-end corporate dollar buying and increased inflows of foreign portfolio funds, the rupee saw only a modest rebound due to lingering caution ahead of an imminent reciprocal tariff announcement.
- FPI net bought in equity and bond market.
- Equity: Net bought(3/24~3/27 cumulative: \$2.62 bil), SENSEX rose (+0.66%)
- Bond: Net bought(3/24~3/27 cumulative: \$68.85 mil), bond yield dropped (10y, 6.58%, -4.20bp)
- Even if India becomes subject to U.S. reciprocal tariffs, expectations of increased government spending in the new fiscal year starting this April and RBI dividend payouts easing liquidity suggest that further rupee weakness will be limited. (Expected Range: 85.4~86.4)









Source: Bloomberg, SHB Solution & Trading Center



2025.03.31



Vietnam

49.2

17.20

9.40

25.7

7778.00

-191,976

82,039

40

Solution & Trading Center, Lee Young Hwa 02-2151-2617, younglee@shinhan.com Translation. Jae Yeon Hyun

USD/VND	25,575
52wk high	25,651
52wk low	24,540
VN index	1,317
52wk high	1,343
52wk low	1,166
Government Bond(10yr,%)	2.96
52wk high	3.13
52wk low	2.65
Major Indices Snap shot	
Real GDP Growth Rate(%,YoY)	7.55
Consumer Prices (%,YoY)	2.91
Total Mining Industries Producer Price(%,YoY)	9.18
Refinance rate(%)	4.50

Manufacturing PMI (index)

Industrial Production

Retail Sales(%, YoY)

Current Account (\$mn)

Financial Earnings and

Expenses (VND10bn)

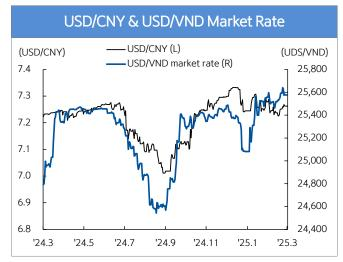
FX Reserve (\$mn)

Exports (%,YoY)

Imports (%, YoY)

(%,YoY)

- USD/VND moved around 25,574~25,640, weakened compared to last week(-0.16%)
- SBV announced central rate at 24,843, weakened compared to previous week(-0.12%)
- Despite concerns over potential reciprocal tariffs, the VND posted a slight appreciation on the week, supported by USD weakness and news of Vietnam's plans to lower tariffs.
- Vietnam's Ministry of Finance is moving to reduce MFN tariff rates on certain U.S. imports, including LNG, automobiles, and wood products, as a preemptive measure to mitigate the impact of reciprocal tariffs. The planned tariff adjustments are expected to benefit a wide range of goods produced not only in the U.S. but also in other WTO member countries.
- FPI net sold(82.14 mil)
- VN index dropped(-0.33%), VNIBOR3M was 4.5%(+0bp).
- Vietnam appears to be gradually mitigating the negative impact of tariff threats through preemptive measures such as tariff reduction on U.S. imports, which may help limit further upside pressure on the Dong's exchange rate. For this week, the Dong is expected to show a bias toward appreciation rather than depreciation. (Expected Range: 25,390 ~ 25,720)







Source: Bloomberg, SHB Solution & Trading Center



Indonesia

155

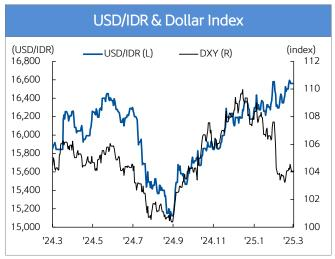
Solution & Trading Center, Lee Young Hwa 02-2151-2617, younglee@shinhan.com Translation. Jae Yeon Hyun

USD/IDR	16,560			
52wk high	16,642			
52wk low	15,070			
Jakarta index	6,511			
52wk high	7,911			
52wk low	5,967			
Government Bond(10yr,%)	7.00			
52wk high	7.32			
52wk low	6.43			
Major Indices Snap shot				

Real GDP Growth 5.02 Rate(%, YoY) Consumer Prices (%, YoY) -0.09 **Total Mining Industries** 1.30 Producer Price(%, YoY) Refinance rate(%) 5.75 Manufacturing PMI (index) 53.6 Industrial Production 4.01 (%.YoY) Retail Sales(%, YoY) 0.50 Exports (%, YoY) 14.05 Imports (%, YoY) 2.3 Current Account (\$mn) -1.145Financial Earnings and -337,288 Expenses (IDR10bn)

FX Reserve (\$mn)

- Last week, USD/IDR moved around 16,555~16,595, weakened compared to last week(-0.51%)
- Indonesia's central bank(BI) stated that the current economy is not as vulnerable as it was during the 1998 crisis and that the country's fundamentals remain solid. This reassured the market, prompting a rebound in equities and helping to stabilize the rupiah through FX market interventions.
- FPI net bought in equity market, net sold in bond market.
- Equity: net bought(3/24~ 3/28 cumulative: \$195.87mil), Jakarta Stock index rose(+2.02%)
- Bond: net sold(3/24 ~ 3/28 cumulative: \$ 257.18mil), Bond yields dropped(10y, 7.00%, -10.70bp)
- This week, Indonesian financial markets are closed through April 7 for holidays.







Source: Bloomberg, SHB Solution & Trading Center



2025.03.31



Solution & Trading Center, Lee Young Hwa 02-2151-2617, younglee@shinhan.com Translation. Jae Yeon Hyun

AUD/USD	0.6296			
52wk high	0.6913			
52wk low	0.6147			
S&P/ASX200	7,971			
52wk high	8,556			
52wk low	7,567			
Government Bond (10yr,%)	4.48			
52wk high	4.70			
52wk low	3.81			
Major Indices Snapshot				

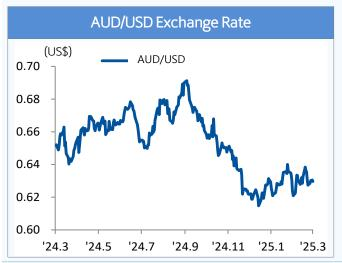
52wk low	3.81
Major Indices Snapshot	
Real GDP Growth Rate (YoY)	1.3
Consumer Prices (%, YoY)	2.4
Producer Prices (%,YoY)	3.7
Policy Rate (%)	4.10
AU-US 2yr Spread (%) China Imports From	-0.25
Australia (Billion USD)	-27.1
Exports (%,MoM)	4.0
Imports (%,MoM)	-0.4
Current Account (Billion AUD)	-1.9

Last Week:

- Early in the week, the AUD hit its low before rebounding modestly, effectively trading around 0.63. It recovered following weak U.S. data (Conference Board's Consumer Confidence Index) but then declined slightly after U.S. automotive tariff announcements, and also experienced a brief dip on the release of Australia's February CPI

Outlook:

- With the general election scheduled for May 3 and a five-week campaign underway, the RBA is expected to hold rates at its April 1 meeting. The AUD will likely be influenced by global dollar movements following the U.S. reciprocal tariff announcement on April 2, though there is potential for a rebound.



AUD/USD Forecast Distribution * (as of 3/28)

AUD/USD	June	Sep	Dec
Australia&NZ Bank	0.61	0.63	0.64
XTB	0.63	0.63	0.63
Wells Fargo	0.63	0.62	0.61
BNP Paribas	0.63	0.63	0.64
Standard Chartered	0.62	0.61	0.61
TD Securities	0.62	0.65	0.67

Source: Refinitiv,,, SHB Solution & Trading Center

Source: Bloomberg, SHB Solution & Trading Center



Major Price Variations in Global Markets 2025.03.31

SORT	NAME	DATE	PRICE	1W(%)	1M(%)	3M(%)	6M(%)	1Y(%)	YTD(%)
FX - DM	Dollar Index (DXY)	2025-03-31	104.07	-0.18	-3.29	-4.07	3.27	-0.45	-4.07
	Euro (EUR/USD)	2025-03-31	1.08	0.09	4.20	4.41	-2.91	0.63	4.41
	Yen (USD/JPY)	2025-03-31	149.66	0.69	0.65	5.04	-4.03	1.33	5.04
	Pound (GBP/USD)	2025-03-31	1.29	0.03	2.78	3.28	-3.35	2.99	3.28
	Switzerland (USD/CHF)	2025-03-31	0.88	0.24	2.51	3.00	-4.02	2.64	3.00
	Austrailia (AUD/USD)	2025-03-31	0.63	-0.13	1.11	1.45	-9.19	-3.25	1.45
FX - EM	South Korea (USD/KRW)	2025-03-29	1,469.40	-0.25	-0.62	0.17	-10.53	-8.39	0.17
	China (USD/CNY)	2025-03-29	7.26	-0.14	0.22	0.51	-3.35	-0.49	0.51
	India (USD/INR)	2025-03-28	85.46	0.60	2.40	0.09	-1.94	-2.41	0.17
	Indonesia (USD/IDR)	2025-03-27	16,560.00	-0.51	-0.66	-1.96	-8.67	-4.26	-2.77
	Vietnam (USD/VND)	2025-03-31	25,575.00	0.25	-0.07	-0.35	-3.94	-3.03	-0.35
	Brazil (USD/BRL)	2025-03-29	5.76	-0.57	2.14	7.23	-5.41	-12.96	7.23
	Russia (USD/RUB)	2025-03-29	84.95	-0.52	5.31	30.08	9.48	8.98	33.63
Stock - DM	United States Dow Jones	2025-03-29	41,583.90	-0.96	-5.15	-2.26	-1.76	4.46	-2.26
	United States NASDAQ	2025-03-29	17,322.99	-2.59	-8.09	-10.29	-4.76	5.76	-10.29
	United States S&P 500	2025-03-29	5,580.94	-1.53	-6.27	-5.11	-3.15	6.22	-5.11
	Japan NIKKEl225	2025-03-28	37,120.33	-1.48	-0.09	-6.95	-2.11	-8.05	-6.95
	United Kingdom FTSE	2025-03-29	8,658.85	0.14	-1.71	5.94	5.12	8.88	5.94
	France CAC40	2025-03-29	7,916.08	-1.58	-2.41	7.25	3.67	-3.53	7.25
	Germany DAX	2025-03-29	22,461.52	-1.88	-0.40	12.82	16.23	21.46	12.82
Stock - EM	South Korea KOSPI	2025-03-28	2,557.98	-3.22	0.99	6.61	-1.36	-6.87	6.61
	China Shanghai Stock Exchange	2025-03-28	3,351.31	-0.40	0.92	-0.01	0.44	10.20	-0.01
	India Sensex	2025-03-28	77,414.92	0.66	5.76	-1.39	-8.13	4.59	-0.93
	Indonesia Jakarta	2025-03-27	6,510.62	2.02	-1.89	-8.05	-13.85	-10.65	-8.04
	Vietnam VN index	2025-03-28	1,317.46	-0.33	0.93	4.00	2.29	2.60	4.00
	Brazil Bovespa	2025-03-29	131,902.18	-0.33	7.41	9.66	0.07	2.96	9.66
Rates - DM	United States	2025-03-28	4.25	0.32	4.12	-37.59	49.88	4.91	-31.96
	Germany	2025-03-28	2.73	-3.80	32.10	33.10	59.40	42.90	36.00
	United Kingdom	2025-03-28	4.69	-1.80	21.20	6.10	71.70	76.10	12.60
	Japan	2025-03-28	1.54	1.90	16.50	41.80	68.90	83.20	44.20
Rates - EM	South Korea	2025-03-28	2.84	3.50	14.00	-4.50	-15.70	-54.00	-3.10
	India	2025-03-28	6.58	-4.20	-14.60	-20.20	-17.80	-47.30	-17.70
	Indonesia	2025-03-27	7.00	-10.70	8.60	-3.90	53.00	27.10	0.70
	Vietnam	2025-03-28	2.96	0.40	-12.40	-1.00	30.10	30.40	-0.50
	Russia	2024-06-20	15.45	45.28	136.68	228.34	359.60	442.91	358.28
	Brazil	2025-03-28	15.12	28.30	-14.20	-4.50	282.80	402.60	-4.30
Commodity	WTI (\$/bbl)	2025-03-31	69.68	0.82	-0.11	-2.84	2.22	-16.22	-2.84
	Brent (\$/bbl)	2025-03-31	73.76	1.04	0.79	-1.18	2.77	-15.68	-1.18
	Gold (\$/oz)	2025-03-31	3,090.61	2.64	8.15	17.76	17.31	37.27	17.76

Source: Bloomberg, Datastream, Solution & Trading Center



¹⁾ Periodical fluctuation rates in 'FX' categories mean appreciation(+) or depreciation(-) compared to dollar

^{2) &#}x27;Rates' categories mean Treasury 10 year yield, fluctuation rate is in bp (=0.01%) measure.